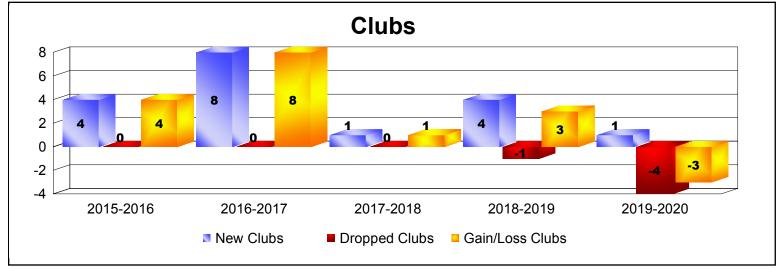
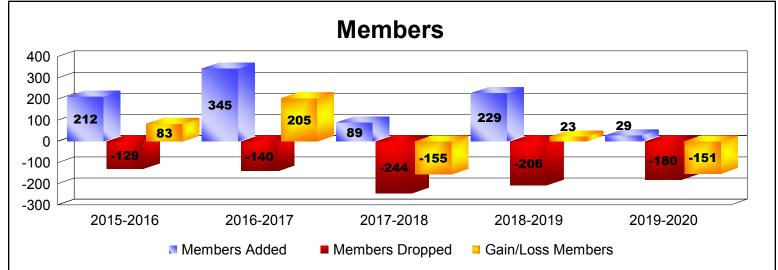
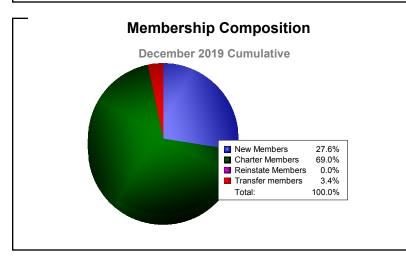
District 132

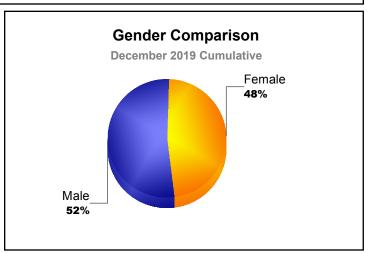
As of December 2019 Cumulative

Year	New Clubs	Dropped Clubs	Gain/ Loss Clubs	New Members	Charter Members	Reinstate Members	Transfer Members	Total Member Added	Total Members Dropped	Gain/ Loss Members
2015-2016	4	0	4	98	99	13	2	212	-129	83
2016-2017	8	0	8	161	174	9	1	345	-140	205
2017-2018	1	0	1	56	21	10	2	89	-244	-155
2018-2019	4	-1	3	69	141	19	0	229	-206	23
2019-2020	1	-4	-3	8	20	0	1	29	-180	-151
Average	4	-1	3	78	91	10	1	181	-180	1







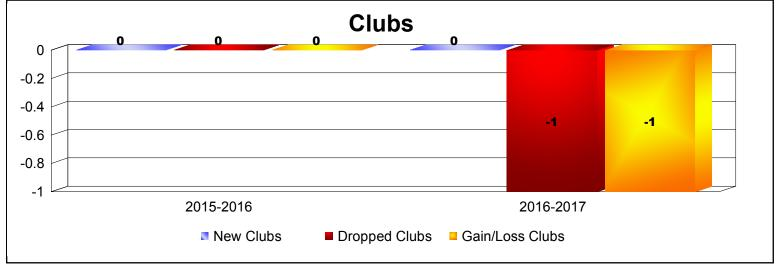


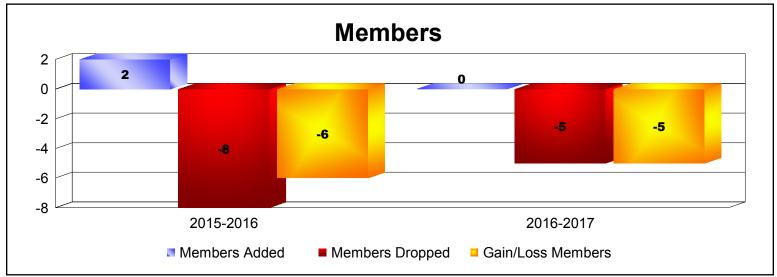
MBR0065 Page 1 of 2 1/6/2020 4:35:10AM

District 132

As of December 2019 Cumulative

Year	New Clubs	Dropped Clubs	Gain/ Loss Clubs	New Members	Charter Members	Reinstate Members	Transfer Members	Total Member Added	Total Members Dropped	Gain/ Loss Members
2015-2016	0	0	0	1	0	1	0	2	-8	-6
2016-2017	0	-1	-1	0	0	0	0	0	-5	-5
Average	0	-1	-1	1	0	1	0	1	-7	-6









MBR0065 Page 2 of 2 1/6/2020 4:35:10AM